Pal-6E, STApal and fieldPal datasheet



Pal-6E, fieldPal and STApal Wi-Fi 6E (11ax) test instruments and octoBox personal testbeds

octoScope's Wi-Fi 6E testbeds incorporate RF chambers and instruments controlled by an integrated server with a browser-based UI and a complete API for test automation. The Pals[®] function as Wi-Fi 6E traffic endpoints or octoScope's synchroSniffer[®] probes for performance testing and expert analysis of Wi-Fi devices and systems. This document describes the *Pal-6E, STApal* and *fieldPal* subsystems shown below and the octoBox[®] personal testbeds that incorporate them.

Wi-Fi 6E and legacy Wi-Fi Qualcomm Hawkeye chipset QCN5054/QCN5024 + Pine	Pal-6E®	
Wi-Fi 6 and legacy Wi-Fi Intel AX200 STA chipset Linux host per STApal for max performance	<u>STApal™</u>	
Laptop based STApal for field testing	<u>fieldPal™</u>	
octoBox chamber with built-in instruments for ease of integration	<u>smartBox™</u> smartBox-STA	
Built-in Pal-6E or 4 STApals		
octoBox chamber with 16 STApals and a Pal-6 16 OFDMA endpoints; 20 sniffer probes 256 virtual stations (vSTAs)	palBox™	F

FEATURES

- 802.11ax up to 8x8 MIMO-OTA transmission
- 2.4 and 5 GHz 802.11a/b/g/n/ac/ax radios
- Pal-6E supports 6GHz Wi-Fi 6E
- palBox with up to 16 OFDMA STAs and 256 vSTAs; radios configurable for sniffing
- Wireshark synchroSniffer™ with sniffer probes on 4 Pal-6E and 16 STApal radios
- smartBox and smartBox-STA housing real devices with integrated Pal instruments
- multiperf[®] multi-point to multipoint traffic with managed traffic endpoints
- Complete isolation from outside interference
- REST API for test automation

BENEFITS

- Verify 6GHz using the Pal-6E
- Quickly and easily verify emerging 802.11ax and legacy Wi-Fi devices in the ideal MIMO-OTA environment that supports MU-MIMO
- Use multipoint-multipoint traffic while automatically recovering from dropped links during long test sequences
- Test OFDMA and MU-MIMO simultaneously using a compact octoBox personal testbed
- Use one or more palBoxes to scale to dozens of OFDMA stations in the testbed
- Use a smartBox to combine off-the-shelf devices with the built-in Pals
- Perform root cause analysis of issues using built-in multi-probe synchroSniffing

Pal-6E and STApal can both function as traffic endpoints or synchroSniffer probes. Pal-6E also implements 64 vSTAs (virtual stations) per radio for a total of 265 vSTAs. Both Pal-6E and STApals come stand-alone or built into an octoBox chamber, making that chamber a *smartBox*. The *STApal open* and *Pal-6 open* form factors can be used with an antenna system for testing in open air or in a walk-in test chamber. fieldPal implements in a laptop STApal functionality, including sniffing and traffic endpoint.

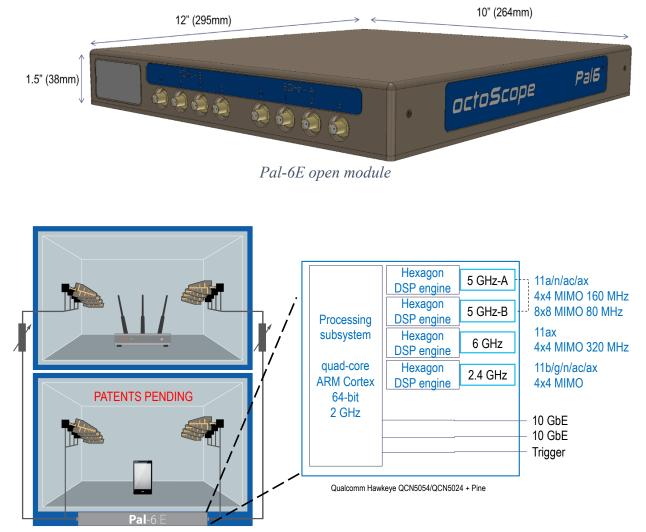
Pal-6E, STApal and fieldPal support all the Wi-Fi protocols: IEEE 802.11a/b/g/n/ac/ax. Pal-6E supports also the new Wi-Fi 6E 6 GHz frequency band. Pal-6E supports STA (station) and AP (access point) modes. STApal and fieldPal are OFDMA capabile STAs.

Parallel throughput and synchroSniffing

Based on the latest 6 GHz capable 802.11ax chipset and with fine controls at the firmware and driver level, Pal-6E can function as an off-the-shelf device or as a precision test instrument. For example, to test band steering, Pal-6E can function at a set data rate, bandwidth and number of streams (Nss). To test receiver sensitivity, Pal-6E can operate at a fixed modulation coding scheme (MCS).

Pal-6E features four 802.11ax radios. The two 5 GHz radios support up to 8x8 MIMO in channels of up to 80 MHz, or 4x4 MIMO in 80+80 or 160 MHz channels. The single 6 GHz radio support up to 4x4 MIMO channels of up to 320 MHz in 6 GHz band.

Pal-6E features two 10 GbE ports, one for traffic and the other for streaming plot statistics and PCAP captures.



Pal-6E built into the smartBox; block diagram



Pal-6E open with the antenna subsystem

Pal-6E, STApal and fieldPal can function as real-time analyzers to show adaptation behavior of modern Wi-Fi systems. They can monitor and plot RSSI, data rate, number of spatial streams, channel width and other physical layer information. fieldPal can do the same in a laptop form factor.

ACCESS POINT TESTING

To test access point (AP) performance or to emulate a realistic network with multi-station traffic, Pal-6E can emulate up to 256 vSTAs.

STApals and fieldPals, with their own Linux host, offer maximum OFDMA performance on each radio.

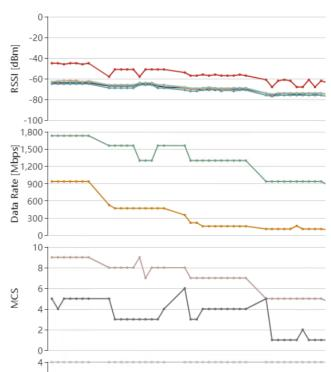
Because OFDMA testing requires multiple station devices to show the expected airlink efficiency, STApal comes packaged as a set of 4 or 16. The smartBox-STA has 4 STApals while the palBox has 16 plus a Pal-6.

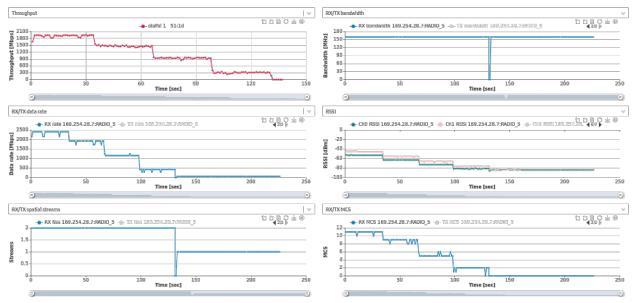
STApal is based on a STA chipset and supports UL and DL OFDMA. It can function as an OFDMA station or as a synchroSniffer probe and report statistics and KPIs (key performance indicators).

STATION TESTING

The Pal-6E radios can be configured as APs so they can be traffic partners to the station under test.

The radios can also be used as sniffers, inline sniffers or expert analyzers. Station tests include throughput vs. range vs. orientation, RX sensitivity, data rate adaptation performance, roaming, and more.





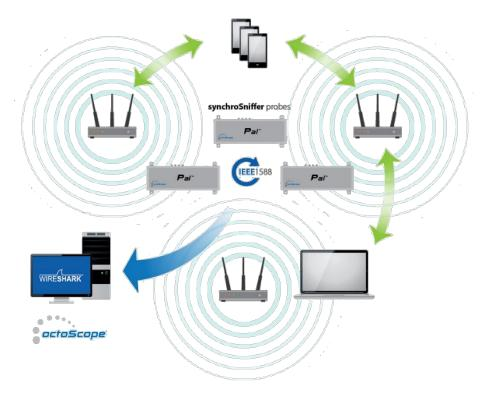
octoBox software shows throughput, statistics and KPIs

SYNCHROSNIFFER™

Pal-6E, STApal and fieldPal can capture and stream packets in PCAP format to Wireshark in real-time. All the Pal radios are synchronized via the Network Time Protocol (NTP) or Precision Time Protocol (PTP).

The captures from each radio in the octoBox testbed are combined by the synchroSniffer engine running on the server into a common PCAP stream viewable in the octoScope-customized Wireshark for easy analysis. In this custom Wireshark application, you can identify captures by probe (i.e. Pal radio). Such an aggregate multiprobe view

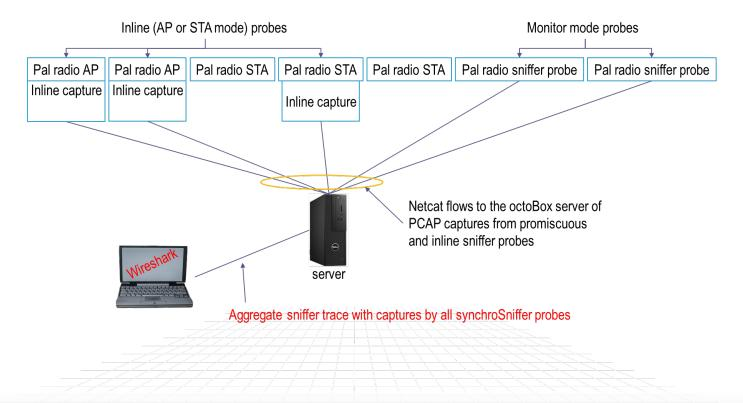
helps analyze complex band steering, roaming and mesh behavior in the presence of motion, interference, path loss, multipath



and DUT orientation. synchroSniffing is required for OFDMA – to simultaneously capture traffic on multiple AIDs (association IDs) that are assigned to different RUs (resource units).

📕 ro	aming.pcap									
File	<u>E</u> dit <u>V</u> iew <u>G</u> o	<u>Capture Analyze Statisti</u>	cs Telephony Wireles	is <u>T</u> ools <u>H</u> e	elp					
		🗙 🖸 । ९ 👄 🔿 聲 🏹		0						
				 < ± 						
	ot ptp									
No.	Time	Source	Destination	Protocol	Length	Probe ID	Info			
	377 4.069491	CompexPt_2b:1c:80 (.	SamsungE_a3:e9:9f	(802.11		84 Pal2-PL61019-05:sniffer2 🛰	Reque	est-to		
	378 4.071573	CompexPt_2b:1c:80 (.	SamsungE_a3:e9:9f	(802.11		84 Pal2-PL61019-05:sniffer2 —	Reque	est-to		\sim
	379 4.073939	CompexPt_2b:1c:80 (.	SamsungE_a3:e9:9f	(802.11		84 Pal2-PL61019-05:sniffer2	Reque	st-to		_ <u></u>
	380 4.076075	CompexPt_2b:1c:80 (.	SamsungE_a3:e9:9f	(802.11		84 Pal2-PL61019-05:sniffer2	Reque	st to	cniffor?	-
	381 4.078218	CompexPt_2b:1c:80 (.	SamsungE_a3:e9:9f	(802.11		84 Pal2-PL61019-05:sniffer2			sniffer2	
	382 4.080354	CompexPt_2b:1c:80 (.	SamsungE_a3:e9:9f	(802.11		84 Pal2-PL61019-05:sniffer2	Reque	st-to		
	383 4.082490	CompexPt_2b:1c:80 (.	SamsungE_a3:e9:9f	(802.11		84 Pal2-PL61019-05:sniffer2		est-to		
	384 4.084624	CompexPt_2b:1c:80 (.	SamsungE_a3:e9:9f	(802.11		84 Pal2-PL61019-05:sniffer2	Reque	est-to		
	385 4.086763	CompexPt_2b:1c:80 (.	SamsungE_a3:e9:9f	(802.11		84 Pal2-PL61019-05:sniffer2		est-to		
	386 4.096054	CompexPt_2b:1c:80	Broadcast	802.11		353 Pal2-PL61019-05:sniffer2	Beaco	on fra	a stiff a set	
	387 4.110786	Octoscop_10	Broadcast	802.11		353 Pal2-PL70915-02:sniffer1 —			sniffer1	
	388 4.153292	SamsungE_a3:e9:9f	CompexPt_2b:1c:80			92 Pal2-PL61019-05:sniffer2		funct		
	389 4.153321		SamsungE_a3:e9:9f			78 Pal2-PL61019-05:sniffer2		wledg	and and Park	100 100 100 100
	390 4.198483	CompexPt_2b:1c:80	Broadcast	802.11		353 Pal2-PL61019-05:sniffer2		on fra		9999 969
	391 4.213191	Octoscop_10	Broadcast	802.11		353 Pal2-PL70915-02:sniffer1		on fra		
	392 4.300888	CompexPt_2b:1c:80	Broadcast	802.11		353 Pal2-PL61019-05:sniffer2		on fra		
	397 4.315588	Octoscop_10	Broadcast	802.11		353 Pal2-PL70915-02:sniffer1		on fra		
	398 4.403291	CompexPt_2b:1c:80	Broadcast	802.11		353 Pal2-PL61019-05:sniffer2		on fra		
	399 4.403397	Congatec_23:fc:98	Broadcast	ARP		146 Pal2-PL61019-05:sniffer2		nas 16		
	402 4.418009	Octoscop_10	Broadcast	802.11		353 Pal2-PL70915-02:sniffer1	Beaco	on fra		

synchroSniffer capability is particularly helpful when testing OFDMA links with multiple stations operating on different resource units (RUs) because a single sniffer can only monitor a single AID. For an OFDMA link with 4 stations, you may need 4 sniffer probes, one on each station. The palBox can assign a STApal sniffer to each STApal endpoint. The sniffer captures from each Pal are aggregated via the synchroSniffer engine for powerful KPI analysis of the entire complex OFDMA link. In addition to conventional monitor mode sniffing, Pal-6E radios can also work as in-line sniffer probes when configured as an AP or a STA. Thus, Pal-6E radios can be synchroSniffer probes in two modes: monitor (capture all packets), inline AP/STA (capture packets addressed to the AP/STA).



MULTIPERF MANAGED TRAFFIC ENDPOINTS

octoScope's multiperf[®] traffic tool:

- Supports multipoint-to-multipoint traffic
- Automatically recovers from disconnections that are common when testing the dynamic range to a point of disassociation due to low signal level; restarts traffic after reconnection
- Supports iperf2, iperf3, ping, SIPP (voice) and IPv6 traffic

Each multiperf traffic endpoint is controlled and monitored via an out-of-band management link. Both traffic and management Ethernet networks in the octoBox testbeds are 10 Gbps and have enough capacity to support multipoint traffic, sniffer captures and status reporting.



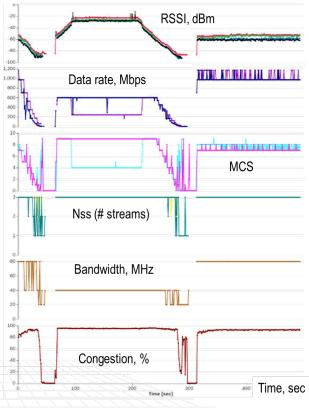
KPIs

For non-OFDMA links under test, statistics are plotted as single plots for the entire channel. For example, the RSSI, data rate, MCS, Nss (# of streams), bandwidth and other statistics reported by a Pal receiver are plotted as shown on the right. These legacy statistics are produced by each Pal receiver as follows:

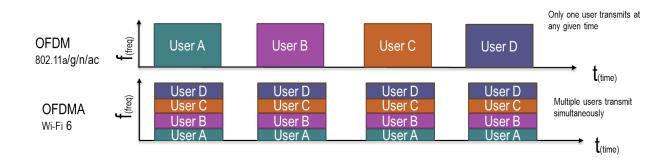
- 1. Open each received packet
- 2. Extract each statistic from the packet header
- 3. Discard the packet
- 4. For each 1 second reporting interval compute the average or the Mode of all the packets received in that interval and plot this value as one point for the interval

Mode (the most common value) is used for discrete plots, such as data rate, Bandwidth, MCS and Nss. Average is used for averageable quantities, such as throughput, RSSI and Congestion.

For OFDMA, RUs (resource units) are assigned to each

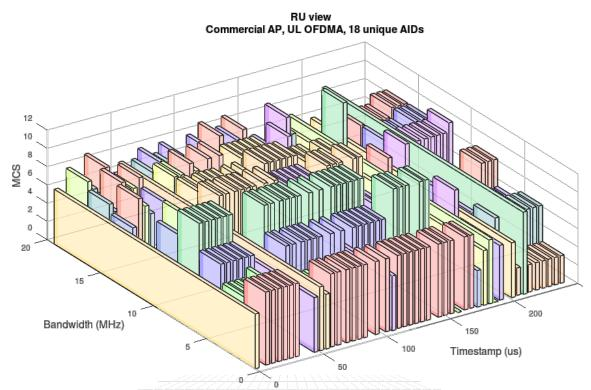


user dynamically packet by packet so that multiple users can share the frequency band, as shown below.



In the above example, 4 users, A, B, C and D, are transmitting simultaneously in the same OFDMA packet (i.e. time slot) thereby sharing the bandwidth of the channel. The maximum number of RUs per OFDMA packet is 37 in the 80 MHz band and 74 in the 160 MHz band.

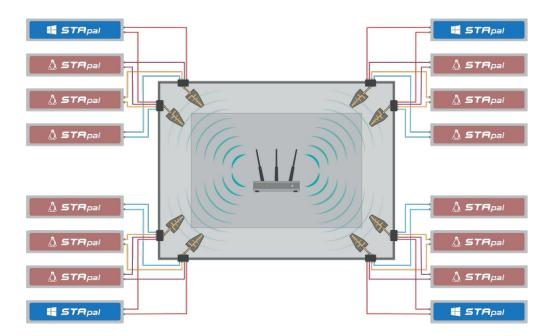
Each user is allocated an AID (association ID) and each AID is allocated an RU (aka frequency slot). The RU allocation to AIDs (users) can change dynamically packet to packet. As the AP scheduler allocates bandwidth to multiple OFDMA STAs, each STA occupies a portion of the spectrum in the operating Wi-Fi channel. For OFDMA, with simultaneous STAs sharing the band, each plot, for example RSSI, now has a 3rd dimension – RU/AID.



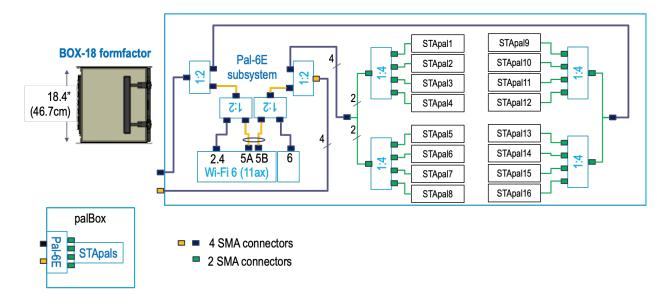
For OFDMA, since the RU/AID allocation changes from packet to packet, we need to show packet by packet plots. These packet by packet plots are called KPIs (key performance indicators) and are produced by dedicated synchroSniffer probes.

Each synchroSniffer probe can be assigned to log KPIs for a single device in the testbed. For example, if STApal2 is a sniffer, it can create KPI plots for STApal1, STApal3 or STApal4 since all four STApals are on the same pair of antennas and receive the same signal. As a sniffer probe, a STApal can capture up and downlink traffic (UL/DL) for its assigned MAC address and report its PCAP captures into the synchroSniffer trace.

In the DUT chamber, four pairs of antennas are arranged in a spatially diverse way, i.e. mounted in the corners of the chamber in order to enable MU-MIMO beamforming plus OFDMA testing. At each pair of antennas, you have 1 Windows and 3 Linux STApals from a palBox. You have an option to configure any of the Linux STApals either as a sniffer probe or as a traffic endpoint. The Windows STApals can only be traffic endpoints. Windows STApals are included in the palBox because throughput performance is driver-dependent and is different in the Windows environment vs. the Linux environment. So, testing with both drivers is desirable to determine real-world expectations.



The palBox also incorporates a Pal-6E subsystem that connects to the same 8 antennas as the STApals. The figure below shows a detailed block diagram of the palBox and its symbol as used in the octoBox testbed diagrams.



If you are testing with a reasonable number of OFDMA STAs and need dedicated synchroSniffer probes, you can use multiple palBoxes in a testbed. Here's a photo of a testbed with 2 palBoxes on the bottom. This photo shows the palBoxes with their doors open.

In addition to 16 OFDMA STApals, each palBox incorporates a Pal-6E subsystem that can be used to emulate up to 256 vSTAs for testing an access point under a heavy load.

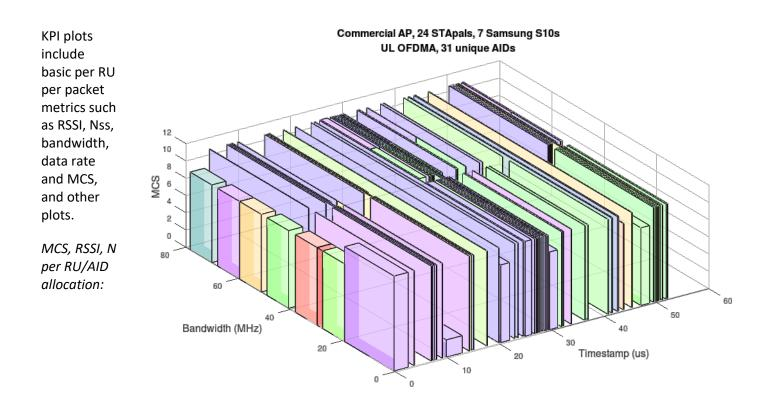
With a palBox, you can generate OFDMA and MU-MIMO traffic simultaneously, plus traffic load from up to 96 virtual stations – a lot of parallel traffic and analysis power in a small space.



OFDMA SNIFFING AND EXPERT ANALYSIS

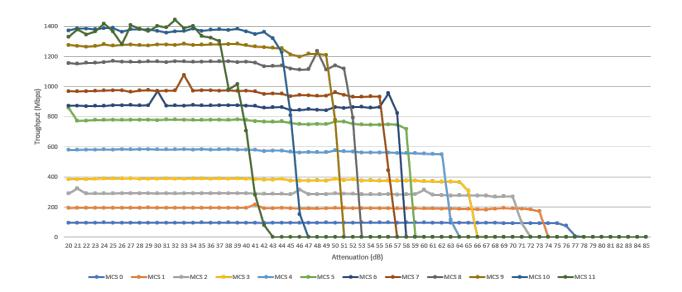
OFDMA sniffing requires a multi-probe mechanism such as octoScope's synchroSniffer to capture traffic on multiple AIDs simultaneously. octoScope's OFDMA KPIs are produced by dedicating a STApal or a fieldPal sniffer probe to each device in the testbed. For a STA DUT that uses the Pal-6E as a golden AP, inline sniffer traces from the Pal-6E AP are also available in the synchroSniffer trace.

With such complete OFDMA and MU-MIMO captures gathered by multiple probes and aggregated by the synchroSniffer engine, insightful visualization of OFDMA performance can be produced.



USING PAL-6E AS A TEST INSTRUMENT

When debugging early stage devices with rate adaptation issues, it is necessary to force DUT operation at some fixed parameters including fixed MCS, fixed Nss, etc. Here's an example of a test with a Pal-6E using fixed MCS one by one and observing throughput operation for each MCS setting vs. attenuation. The ideal rate adaptation would result in a throughput plot at the top perimeter of this waterfall curve.

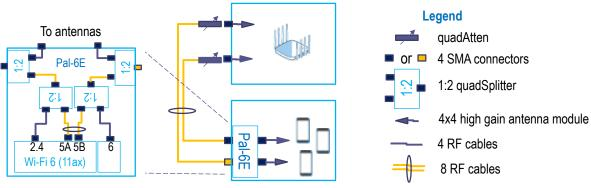


OCTOBOX PERSONAL TESTBEDS

STACK-MIN, STACK-MID and STACK-MAX testbeds are recommended configurations.



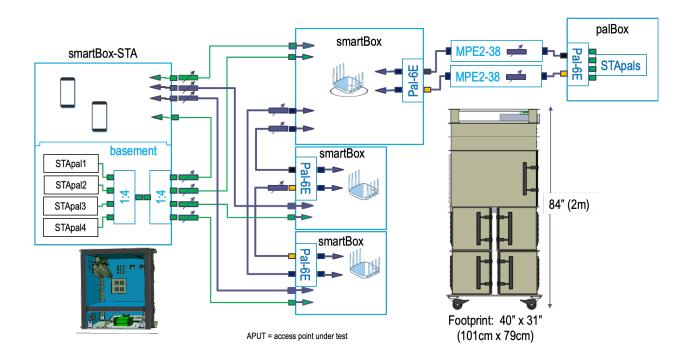
A block diagram of the simplest Pal-6E based testbed, STACK-MIN, is shown below. Replace the smartBox with a palBox for OFDMA capabilities.



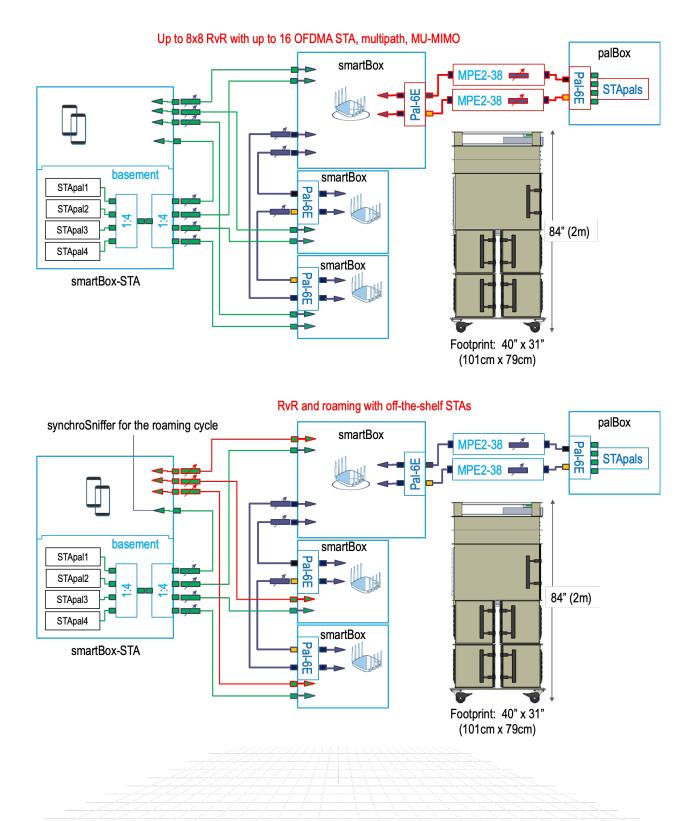
The STACK-MIN testbed is capable of the following tests:

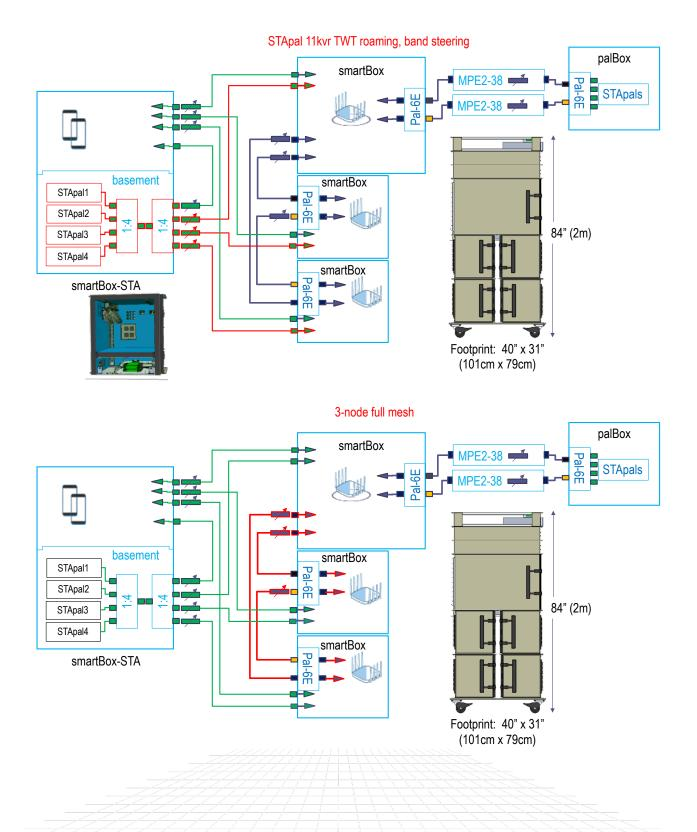
- RvR, RvR with rotation, RvRvO or RvOvR if a turntable is included
- Band steering
- Packet capture
- OFDMA testing with 16 STApals using a palBox

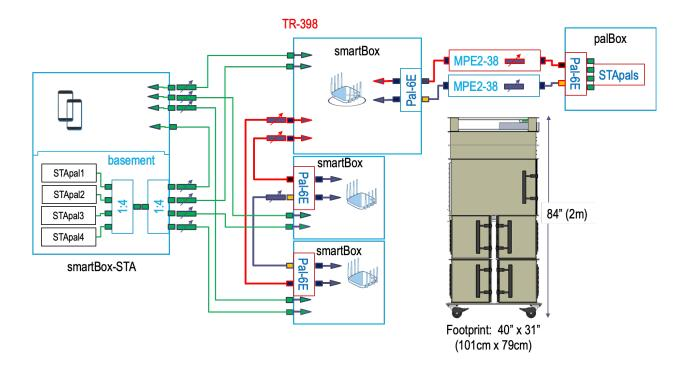
The STACK-MAX is the most comprehensive testbed and its block diagram is shown below.



The following 6 block diagrams show the different RF paths in the STACK-MAX and the functions they perform. The paths are highlighted in red and the functions are stated in red font.

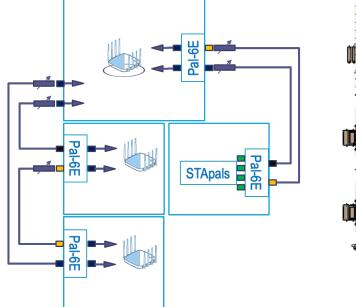




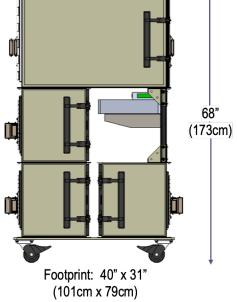


TR-398 is a Broadband Forum pass/fail test standard incorporating the following test suites:

- Maximum throughput
- RvR
- Spatial consistency
- Receiver sensitivity
- Long term stability
- AP coexistence
- Maximum connection
- Airtime fairness
- Multiple stations
- Multiple association dissociation stability
- MU-MIMO



STACK-MID is a subset of STACK-MAX



	STACK-			Notes	
	MIN	MID	MAX	Notes	
RvR, RvRvO, RvOvR	V	V	V	Orientation or rotation tests require a turntable	
Quad-band throughput	٧	V	V	Aggregate throughput on up to 3 channels	
synchroSniffer probes				palBox in STACK-MID and STACK-MAX has 16	
6 GHz	2/18	24	24	STApals and a Pal-6E subsystem. Each STApal has a	
5 GHz	2/18	24	24	2x2 STA radio for sniffing on either 2.4 or 5 GHz	
2.4 GHz	1/17	20	20	band.	
OFDMA, 16 STAs	V	V	V	OFDMA requires a palBox	
Inline sniffing	V	V	V	synchroSniffer probe while in STA or AP mode,	
				reporting packets targeted for the STA or AP	
Band steering	V	V	V	Requires a palBox	
Roaming		V	V		
Mesh		V	V		
8x8 MIMO OTA	V	V	V		
8x8 with multipath			V		
160 MHz MIMO OTA	V	V	V		
320 MHz MIMO OTA	V	V	V		
MU-MIMO OTA	٧	V	V	Beamforming based multi-user MIMO; requires a	
				palBox	
DFS	V	V	V		
ACS	V	V	V		
Traffic replay	V	V	V		
vSTA				Each vSTA can run its own traffic using octoScope's	
6 GHz	64	256	256	multiPerf mp2mp traffic; bridge via vSTAs to set up	
5 GHz	128	512	512	application layer traffic, e.g. voice/video streams	
2.4 GHz	64	256	256		
Total	256	1024	1024		
OFDMA synchroSniffing	15	16	16	OFDMA requires a palBox	
TR-398	٧	V	V	Automated Broadband Forum TR-398 performance	
				test; STACK-MIN with a palBox; partial functionality	
				in STACK-MIN and STACK-MID	

TESTBED CAPABILITIES OF STACK-MIN, MID AND MAX

PAL-6E OPEN AND STAPAL OPEN

Use the *Pal-6E open or STApal open* in a walk-in isolation chamber or in an open-air test environment, such as a test house.

All the RF connectors for the Wi-Fi 6E radios and interference can be directly connected to the antennas. The open antenna subsystem supports all octoScope's antenna carriers, including high gain antennas and dipole antennas for open air testing.



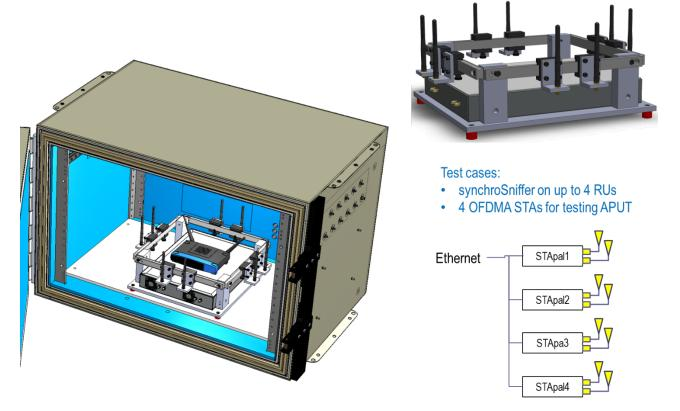
Open antenna system can be configured with any of the octoBox antennas

Both Pal-6E open and STApal open can also be placed inside an octoBox chamber as a portable synchroSniffer or as traffic endpoints.



Pal-6E open photo showing all the RF ports

STApal open contains 4 STApals as shown.



STApal open with the antenna system shown inside and outside of the octoBox chamber

FIELDPAL

Built on the same Intel AX200 STA chipset as STApal, fieldPal delivers sniffer and multiPerf endpoint functionality in a laptop form factor.

fieldPal capture legacy 802.11abgnac as well as 802.11ax OFDMA packets in PCAP format to Wireshark in real-time.

fieldPal comes bundled with octoScope expert analysis capability. This allows for insightful visualization of OFDMA performance as well as KPI plots including basic per RU per packet metrics such as RSSI, Nss, bandwidth, data rate and MCS, and other plots.

	Dell G7	Toughbook
Image		
Hard drive	1 TB	1 TB
Memory	16 GB	16 GB
Processor	Intel [®] Core™ i7	Intel® Core™ i7
Display	17.3″	15.4" widescreen WUXGA 1920 x 1200
Ports and slots	Standard SD card, USB 3.2, Thunderbolt 3 USB 3.2 Gen 2 Type-C [®] (USB-C DisplayPort Alt-Mode on NVIDIA [®] GeForce [®] GTX 1650Ti GPU option), MiniDP 1.4 (on NVIDIA [®] GeForce [®] GTX 1660Ti and RTX GPU options), HDMI 2.0, USB 3.2, RJ-45 1x1 Gigabit Ethernet Port on 1650Ti (RJ-45 Killer Networks E2500V2 Gigabit Ethernet Port on 1660 Ti and above), Power-I, USB 3.2 Gen 1 with PowerShare, Headset jack	Docking connector, VGA, Headphones/speaker, Microphone/line in, Serial, USB 3.0 (x 2), USB 2.0 (x 2), IEEE 1394a (FireWire), 10/100/1000 Ethernet RJ-45, 56K Modem, PC card type II x 1, SD card (SDXC), ExpressCard/54 x 1
Form factor	Standard	Ruggedized

fieldPal is available on a two different commercial laptops. Details are as follows

PAL-6E AND STAPAL SPECIFICATIONS

Wi-Fi	Pal-6E	STApal and fieldPal
Channels	2.4 GHz, 5 GHz and 6 GHz; quad-band	2.4 GHz and 5 GHz dual band
Bandwidth	20, 40, 80, 80+80, 160, 320 MHz	20, 40, 80, 160 MHz and subchannel RUs
Standards	801.11a, 802.11b, 802.11g, 802.11n,	801.11a, 802.11b, 802.11g, 802.11n,
	802.11ac (wave 2), 802.11ax	802.11ac (wave 2), 802.11ax
Virtual stations	64 per-radio	
Traffic replay	From PCAP file	
Monitor	Detailed statistics from the Wi-Fi	RSSI, MCS, Nss, bandwidth plus per
	chipset	packet KPIs from the synchroSniffer
Sniffer	synchroSniffer Wireshark captures	synchroSniffer Wireshark captures
802.11ax PHY	DL/UP OFDMA in AP mode	DL/UL OFDMA in STA mode
	DL MU-MIMO and beamforming	DL MU-MIMO
802.11ax MAC	Trigger frame support	Trigger frame support
	Non-trigger based and trigger-based	Non-trigger based and trigger-based
	sounding for beamforming	sounding for beamforming
	Multi-user RTS and CTS	UL-OFDMA Random Access
	Buffer status report	
	UL-OFDMA Random Access	
	Multiple BSSID	
	Bandwidth query report	

General	Pal-6E
Traffic endpoints	multiPerf [®] , iperf3, iperf2, ping
	Trigger out connector for triggering external RF instruments
Management	10 Gbps Ethernet
Power	Power adapter
Dimensions	23" x 10.4" x 1.4" (58 V 26 V 3.5cm)
TX power	MCS, # streams, frequency and channel width dependent (see below)
Processor subsystem	quad-core, ARM Cortex 64-bit, 2 GHz

STA	AP	MON	Pal-6E	STApal and fieldPal
٧	٧	V	Offline	Offline
٧	٧	V	Monitor	Monitor
٧			Scanning <ch #=""></ch>	Scanning <ch #=""></ch>
٧	٧		PHY mode <ht20, etc.="" he40,="" ofdma,=""></ht20,>	PHY mode <ht20, etc.="" he40,="" ofdma,=""></ht20,>
٧	٧	V	Channel primary and secondary	Channel primary and secondary channels
٧			Bandwidth	Bandwidth
	٧		Associated STAs <#> hover over to show list of STAs	
٧			MAC address	MAC address
٧	٧		BSSIDs <list></list>	BSSIDs <list></list>
	٧		SSID	

PAL-6E AND STAPAL REAL-TIME RADIO STATUS

TX POWER AND RX SENSITIVITY Pal-6E 5GHz (Tx)

Metric	CS	Measured
Tx Power Accuracy (dB)	+/- 1.5 dB CLPC +/- 2.5	<u>+</u> 1.5 dB CLPC +4.0/-1.5 dB
	dB OLPC	OLPC
IEEE Mask-limited Power (VHT80 4x4)	23dBm	23dBm
IEEE Mask -limited Power (VHT80 8x8)	23dBm	23dBm
EVM Limited Power (MU HE80)	14.5dBm@-41dB	16dBm
EVM Limited Power (MU VHT80)	16.5dBm@-38dB	18dBm
EVM Limited Power (SU HE80)	18dBm@-35dB	20dBm
EVM Limited Power (SU VHT80)	19.5dBm@-32dB	22dBm
EVM Limited Power (MU HE 160)	14.5dBm@-41dB	18dBm
EVM Limited Power (SU VHT160)	19.5dBm@-32dB	22dBm
Tx EVM Floor (Header-only)	-41 dB	-41.5 dB

Pal-6E 5 GHz (RX)

Metric	CS	Measured
Sensitivity (11a/6Mbps/8x8/1SS)	-98.5 dBm	-100.5dBm
Sensitivity (MCS0/VHT20/1x1/1SS)	-93.5 dBm	-94.0dBm
Sensitivity (MCS0/VHT20/8X8/1SS)	-98.5 dBm	-100.5dBm
Sensitivity (MCS9/VHT80/8x8/4SS)	-67 dBm	-67.5dBm
Sensitivity (MCS9/VHT80/8x8/8SS)	-64 dBm	-64.5dBm
Sensitivity (MCS9/VHT160/4x4/4SS)	-61 dBm	-61.5dBm
Sensitivity (MCS11/HE80/8x8/4SS)	-61 dBm	-62.0dBm
Sensitivity (MCS11/HE80/8x8/8SS)	-58 dBm	-59.0dBm
Sensitivity (MCS11/HE160/4x4/4SS)	-55 dBm	-55.5dBm
Max Rx Signal	-10 dBm	-10dBm

Pal-6E 2.4 GHz

Metric (room temp)	CS	Measured
Tx Power Accuracy (dB)	+/- 1dB	+/- 1dB
IEEE Mask Limited Power (CCK)	23dBm	24dBm
IEEE Mask Limited Power (VHT40)	23dBm	24dBm
EVM Limited Power (MU HE40)	16dBm@-41dB	20dBm
EVM Limited Power (MU VHT40)	18dBm@-38dB	22dBm
EVM Limited Power (SU HE40)	19.5dBm@-35dB	22dBm
EVM Limited Power (SU VHT40)	21dBm@-32dB	23dBm
Tx EVM Floor (Header-only)	-41dB	-43dB
Sensitivity (11b/1Mbps/4x4/1SS	-103dBm	-106.0dBm
Sensitivity (MCS0/VHT20/1x1/1SS)	-94.5dBm	-95.0dBm
Sensitivity (MCS0/VHT20/4x4/1SS)	-98.5 dBm	-99.5dBm
Sensitivity (MCS9/VHT40/4x4/4SS)	-68.5dBm	-69.0dBm
Sensitivity (MCS11/HE40/4x4/4SS)	-62.5dBm	-63.5dBm
Max Rx Signal	-10dBm	-10dBm

Pal-6E DL OFDMA

Metric	CS	Measured
Tx Power Accuracy (dB)	+/- 1.5 dB	+/-1.5
IEEE Mask-limited Power (HE80 8x8)	23 dBm	23dBm
EVM Limited Power (SU HE80 MCS11)	17.5dBm@-35dB	18dBm
EVM Limited Power (SU HE40 MCS11)	18.0dBm@-25dB	20dBm
EVM Limited Power (SU HE20 MCS11)	18.5dBm@-35dB	20dBm
Tx EVM Floor (Header-only)	-41 dB	-41 dB

Pal-6E system level power

Metric	CS Target (W) Measured
8x8+4x4 – Retail Thermal Max	44.5
8x8+4x4 – Retail Typical	40.5 39.0

8x8+4x4 – Retail Throughput Max	23.5	18.7
4x4+4x4 – Retail Thermal Max	35.0	
4x4+4x4 – Retail Typical	32.5	30.9
4x4+4x4 – Retail Throughput Max	20.5	15.5

PAL-6E, FIELDPAL AND STAPAL RADIO STATS – PLOTS VS. TIME

Only STA stats are available for STApals and fieldPals. Reporting by STApals of the KPIs from the synchroSniffer is per packet and per RU. Reporting from the Pal-6E is per interval (1 second) as indicated in the last column.

Pal-6E STA	Pal-6E AP	STApal	UI name	Details	Pal-6E reporting
٧	V		TX aggregate packets		Total since last report
٧	V		TX unaggregated packets		Total since last report
٧	V		RX aggregate packets		Total since last report
٧	V		RX unaggregated packets		Total since last report
٧	٧		TX block ack window advances		Total since last report
٧	V		RX overruns		Total since last report
٧	V		RX decryption fails		Total since last report
٧	٧		RX MIC fails	Rx MIC (message integrated check) failure count	Total since last report
٧	V		RX bad CRC		Total since last report
٧	V		RX PHY errors		Total since last report
٧	V		Bad RTS	RTS failure count	Total since last report
٧	V		RTS	RTS success count	Total since last report
٧	V	V	Missing ACKs		Total since last report
٧	V	V	Bad FCS	FCS failure count	Total since last report
V	V		Noise floor	Channel Noise Floor; NF is re-calibrated every 15 seconds	Value
V	V		NF secondary 80+80	Noise Floor on Secondary 80 MHz channel for 80+80 mode	Value
V	V	V	Control RSSI per chain	RSSI on control channel; plot for each chain on the same chart, <i>Control RSSI</i> . Label each plot as chain-0, 1, 2,, 7.	Min, Max, Linear mean in dB
V	V		Extended RSSI 80 per chain	80+80 channel RSSI on secondary 80 MHz channel; plot <i>Extended RSSI 80</i> . Label each plot as chain-0, 1, 2,, 7.	Min, Max, Linear mean in dB

V	V		ACK RSSI per chain	Plot ACK RSSI per chain; label each plot as chain-0, 1, 2,, 7.	Min, Max, Linear mean in dB
٧	V	٧	Management RSSI	Combined management RSSI for all chains	Min, Max, Linear mean in dB
V	V	٧	Data RSSI	Combined data RSSI for all chains	Min, Max, Linear mean in dB
V	V	v	TX streams		Min, Max, Mode.
V	V	V	RX streams		Min, Max, Mode.
٧	V		% load total	% utilization, including Wi-Fi traffic and non-Wi-Fi signals	Value
٧	V		% load Wi-Fi	% for Wi-Fi traffic total including the reporting radio	Value
٧	V		% load not my Wi-Fi	% utilization for Wi-Fi traffic by other than the reporting radio	Value
٧	V		% airlink my Wi-Fi	% utilization for Wi-Fi traffic by the reporting radio	Value
٧	V	V	TX bandwidth		Min, Max, Mode
٧	V	٧	RX bandwidth		Min, Max, Mode
٧	V	٧	TX power		Value
	V		TX beacons		Total since last report
٧	V		TX bytes		Total since last report
٧	V		RX bytes		Total since last report
٧	V		TX packets		Total since last report
٧	V		RX packets		Total since last report
٧	V		TX unicast		Total since last report
V	V		TX multicast		Total since last report
٧	V		RX unicast		Total since last report
V	V		RX multicast		Total since last report
٧	V	V	TX priority	<i>TX packets by priority;</i> individual plot names: BK, BE, VI, VO	Total since last report, 4 values
V	V	V	RX priority	<i>RX packets by priority;</i> individual plot names: BK, BE, VI, VO	Total since last report, 4 values
V	V		TX management		Total since last report
٧	٧		RX management		Total since last report
٧	٧		TX data packets		Total since last report
٧	٧		RX data packets		Total since last report
٧	V		TX control packets		Total since last report
٧	٧		RX control packets		Total since last report
٧	V		TX errors		Total since last report
- V	- V -		RX errors		Total since last report

V	V	٧	TX dropped packets	Total since last report
V	V	V	RX dropped packets	Total since last report
V	V	٧	TX rate	Min, Max, Mode
V	V	٧	RX rate	Min, Max, Mode
V	V	V	TX MCS	Min, Max, Mode
V	V	V	RX MCS	Min, Max, Mode
V	V		Retries	Total since last report
V	V		Excessive retries	Total since last report

Glossary

A2DP = advanced audio distribution profile ACS = automated channel selection AFH = adaptive frequency hopping AID = association ID AP = access point BE = best effort (priority) BK = background (priority) BLE = Bluetooth low energy BT = Bluetooth DFS = dynamic frequency selection DL = downlink HE = high efficiencyHFP = hands free profile HID = human interface device profile KPI = key performance indicator MCS = modulation coding scheme MIMO = multiple input multiple output MP2MP = multi-point to multi-point (traffic generator) MU = multi-user Nss = number of streams OFDMA = orthogonal frequency domain multiple access OPP = object push profile OTA = over the air RSSI = receive signal strength indicator RU = resource unit RvR = rate vs. range RvRvO = rate vs. range vs. orientation RvOvR = rate vs. orientation vs. range RX = receiveSTA = station (aka client) TX = transmit UL = uplink VI = video (priority) VO = voice (priority) vSTA = virtual STA

CONTACT

octoScope 305 Foster Street Littleton, MA 01460 Tel: +1.978.222.3114 sales@octoscope.com octoScope 780 Montague Expressway Building 1 San Jose, CA Tel: +1.408.888.0478